PELVIC FLOOR PHYSICAL THERAPY AND THE ONCOLOGY POPULATION: MANAGING SYMPTOMS OF THE DISEASE AND ITS TREATMENTS

Kristin A. Phillips, PT/DPT, WCS, CLT-LANA

Assistant Professor
WVU School of Medicine
Department of Human Performance
Division of Physical Therapy

Objectives

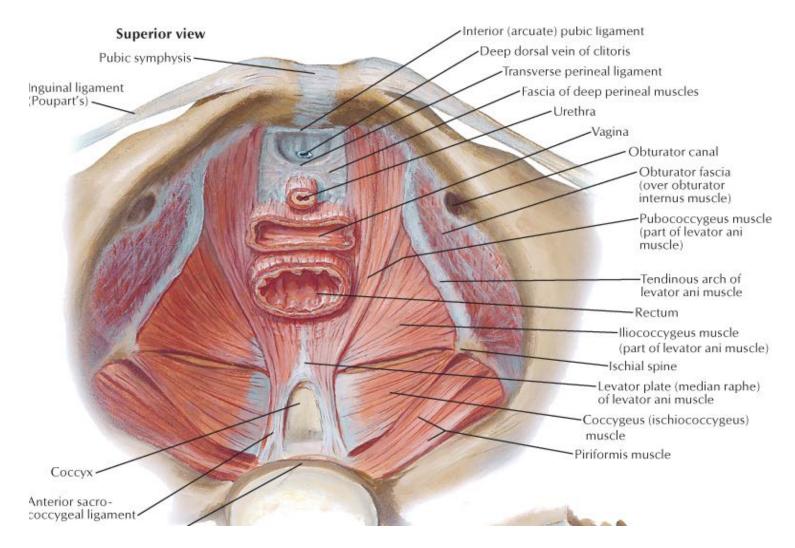
- Briefly review pelvic floor anatomy and function
- Discuss related anatomy to the pelvic floor
- Discuss possible causes of pelvic floor dysfunction after cancer treatments
- Review physical therapy management of common concerns after pelvic cancers and treatment

PELVIC FLOOR ANATOMY

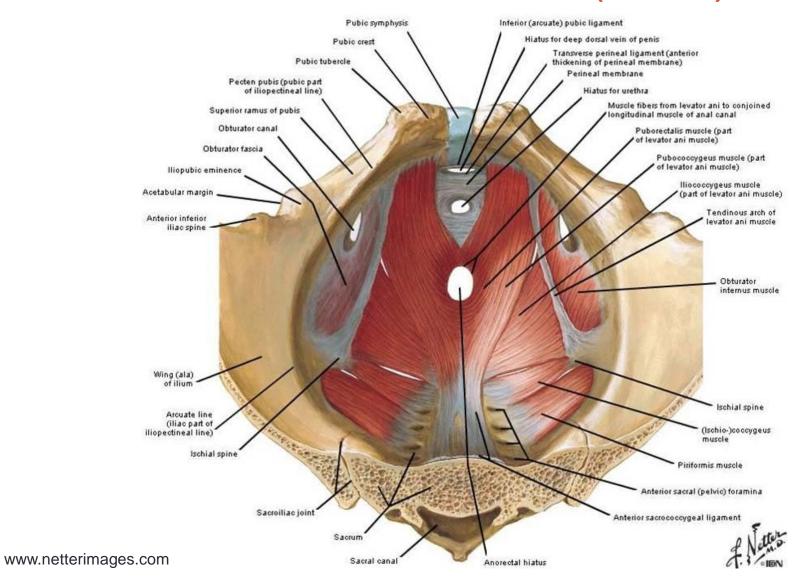
Pelvic Floor Muscle (PFM) Functions

- Support pelvic viscera
- Maintain continence
- Postural stability
- Sexual function
- Assist in breathing

Pelvic Floor Musculature (Female)



Pelvic Floor Musculature (Male)

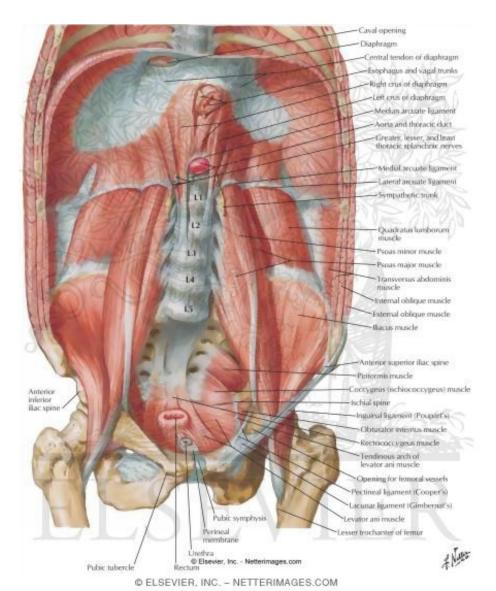


RELATED ANATOMY

The Diaphragm and the Pelvic Floor^{1,2}

- The diaphragm and pelvic floor work together as both respiratory and postural muscles
 - If this synergistic relationship is inhibited (i.e. not effectively using the diaphragm), the pelvic floor and it's viscera may be negatively impacted
- During inhalation, the diaphragm descends as does the pelvic floor
 - Inadequate breathing may lead to inappropriate muscle activation (thus, possibly over-firing of pelvic floor musculature)

Posterior Abdominal Wall



Abdominal Muscles and the Pelvic Floor

- Voluntary activity of abdominal musculature increases activity of pelvic floor³
- With gentle, tonic activation of PFM, Transversus Abdominis (TrA) produces greatest response³
- Maximum contraction of PFM produces activity in transversus abdominis (TrA), external oblique, internal oblique, and rectus abdominis (RA)⁴
 - RA response was minimal
 - With lumbar flexion, external oblique had the greatest activation
 - With lumbar extension TrA activity was greatest

Hip Musculature and the Pelvic Floor

- Adductors and gluteals have synergistic contractions with the pelvic floor muscles in healthy females⁵
- Many hip muscles (piriformis, obturator internus and externus, iliopsoas, gluteals, hamstrings, and adductors) have referred pain patterns that may mimic and/or confound pelvic pain⁶

PFM and Cancer Treatments

- "There is some evidence that radiation therapy has detrimental impacts on both PFMs' structure and function"¹⁹
- Total mesorectal excision for rectal cancer may result in damage to pelvic floor innervation and could contribute to urinary and fecal incontinence²²

PELVIC FLOOR PHYSICAL THERAPY MANAGEMENT

Common Concerns Related to Pelvic Cancers

- Urinary incontinence
- Chronic pelvic pain
- Sexual dysfunction
 - Dyspareunia
 - Erectile Dysfunction

URINARY INCONTINENCE

Urinary Incontinence

- May occur after surgical treatment of rectal cancer⁸
- 34% of women treated for the three main types of gynecologic cancer (cervical, endometrial, and ovarian) report urinary inocntinence⁹
- May occur after prostatectomy or radiation therapy¹⁰

- Patient education
- Urotherapy¹³
 - Bladder diaries, timed voiding intervals, lifestyle modifications

- Pelvic floor strengthening
 - After brief verbal instruction, 51% of women use PFM incorrectly and 25% perform a valsalva maneuver¹¹
 - A systematic review in 2010 comparing pelvic floor muscle training versus no treatment for urinary incontinence in women suggests that pelvic floor muscle training should be included in conservative management for women with stress, urge, or mixed urinary incontinence¹⁴

- Pelvic floor muscle strengthening
 - Pelvic floor muscle training with or without biofeedback reduces time to continence in men after radical prostatectomy¹²
 - A pelvic floor rehabilitation program improves pelvic floor dysfunction and quality of life in gynecological cancer patients¹⁶

- Posture Re-education
 - Upright sitting postures recruit greater PFM resting activity vs slumped postures¹⁵
- Abdominal and lower extremity muscle strengthening^{3,4,5}

CHRONIC PELVIC PAIN AND DYSPAREUNIA

Chronic Pain Syndromes in Cancer Survivors⁷

System Affected	Pain Syndrome	Incidence
GI/urinary/pelvic	Chronic pelvic pain, chronic enteritis, proctitis, cystitis, tenesmus Associated urinary or fecal urgency is common Radiation-related adhesions	Cervical cancer: 38%
Genital	Dyspareunia: secondary to menopause, decreased vaginal lubrication from ration, vaginal stricture/fibrosis from radiation	34-58%; women experience more of an impact than men

Management of Chronic Pelvic Pain

- Correct faulty breathing patterns^{1,2}
- Manual therapy techniques
 - Myofascial techinques directed at the pelvic floor are better than global therapeutic massage¹⁷
- Address musculoskeletal dysfunction
 - Musculoskeletal disorders exist in most women with chronic pelvic pain¹⁸
- Graded exercise

Sexual Dysfunction

Do you ask your patients about their sexual health?



Designed by Tom Lindsay https://www.threadless.com/product/684/birds_the_bees

Why Don't We Talk About Sex²³

- Fear of 'opening a can of worms'
- Lack of time
- Lack of resources and training
- Concern about knowledge and abilities
- Worry about causing offense
- Personal discomfort
- Lack of awareness about sexual issues
- Lack of knowledge about sexuality of opposite gender
- Bias towards non-heterosexual sexuality
- Bias towards elders engaging in sexual activity
- Lack of knowledge about religious components
- Lack of understanding of ethnic minority groups

Management of Erectile Dysfunction

- Pelvic floor strengthening
 - A case series in 2009 suggests that pelvic floor muscle exercises seem to result in improved erectile function in men after radical prostatectomy²⁰
- Psychological and sexual counseling also beneficial²¹

Management of Dyspareunia

- Education
- Lubrication
 - Coconut oil?
 - pH balanced, preservative, glycerin and paraben free
- Position modification
- Vaginal dilators
 - Vaginismus and vaginal stenosis
 - Role for prevention of stenosis in patients treated with radation for cervical cancer²⁴
- Pelvic floor re-training²⁴
- Psychosocial counselling²⁴

In Summary...

 Pelvic floor physical therapy may be an effective conservative treatment option for symptoms and side effects related to pelvic cancers and their treatments

References

- 1. Hodges PW, Sapsford R, Pengel LHM. Postural and respiratory functions of the pelvic floor muscles. *Neurourol Urodyn* 2007; 26:362-371.
- 2. Massery M. Musculoskeletal and neuromuscular interventions: a physical approach to cystic fibrosis. *J R Soc Med* 2005; 98:55-66.
- 3. Sapsford RR, Hodges PW. Contraction of the pelvic floor muscles during abdominal maneuvers. *Arch Phys Med Rehabil*; 82:1081-8.
- 4. Sapsford RR, Hodges PW, Richardson CA, Cooper DH, Markwell SJ, Jull GA. Co-activation of the abdominal and pelvic floor muscles during voluntary exercises. *Neurourol and Urodyn* 2001; 20:31-42.
- 5. Bo K, Stien R. Needle emg registration of striated urethral wall and pelvic floor muscle activity patterns during cough, valsalva, abdominl, hip adductor, and gluteal muscle contractions in nulliparous healthy females. Neurourol Urodyn 1994; 13(1):35-41.
- 6. Travell J, Simmons D. *Myofascial Pain and Dysfunction Trigger Point Manual*. 2nd ed. Baltimore, Md: Williams&Wilkins; 1992.
- 7. Glare PA, et al. Pain in cancer survivors. *J Clin Oncol* 2014;32(16):1739-47.
- 8. Lange MM, et al. Urinary dysfunction after rectal cancer treatment is mainly caused by surgery. *Br J Surg* 2008;95(8):1020-28.
- 9. Skjeldestad FE, Hagen B. Long-term consequences of gynecological cancer treatment on urinary incontinence: a population-based cross-sectional study. Aca Obstet Gynecol Scand 2008;87(4):469-75.
- Potosky AL, et al. Five-year outcomes after prostatectomy or radiotherapy for prostate cancer: the prostate cancer outcomes study. *JNCI* 2004;96(18):1358-67.
- Bump RC, Hurt WG, Fantl JA, Wyman JF. Assessment of Kegel pelvic muscle exercise performance after breif verbal instruction. *Am J Obstet Gynecol* 1991;165(2):322-27.
- MacDonald R, et al. Pelvic floor muscle training to improve urinary incontinence after radical prostatectomy: a systematic review of effectiveness. *BJUI* 2007;100(1):76-81.

References

- Austin PF, et al. The standardization of terminology of lower urinary tract function in children and adolescents: update report from the standardization committee of the international children's continence society. *J Urol* 2014;191(6):1863-1865.e13.
- Dumoulin C, Hay-Smith J. Pelvic floor muscle training versus no treatment for urinary incontinence in women. A Chochrane systematic review. *Eur J Phys Rehab Med* 2008; 44(1):47-63.
- Sapsford RR, et al. Pelvic floor muscle activity in different sitting postures in continent and incontinent women. *Arc Phys Med Rehab* 2008;89(9):1741-47.
- Yang EJ, Lim JY, Rah UW, Kim YB. Effect of pelvic floor muscle training program on gynecologic cancer survivors with pelvic floor dysfunction: a randomized control trial. *Gynecol Oncol* 2012;125(3):705-11.
- 17. Fitzgerald MP, Payne CK, et al. Randomized multicenter trial of myofascial physical therapy in women with interstitial cystitis/painful bladder syndrome and pelvic floor tenderness. *J Uro* 2012; 187(6):2113-18.
- Montenegro MLLS, et al. Physical therapy in the management of women with chronic pelvic pain. *Int J Clin Pract* 2008; 62(2):263-269.
- Bernard S, et al. Effects of radiation therapy on the structure and function of the pelvic floor muscles of patients with cancer in the pelvic area: a systematic review. *J Cancer Surviv* 2016;10(2):351-62.
- 20. Sighinolfi MC, et al. Potential effectiveness of pelvic floor rehabilitation treatment for post radical prostatectomy incotinence, climacturia and erectile dysfunction: a case series. *J Sex Med* 2009;6:3496-99.
- Chung E, Brock G. Sexual rehabilitation and cancer survivorship: a state of the art review of current literature and management strategies in male sexual dysfunction among prostate cancer survivors. *J Sex Med* 2013;10(S1);102-11.
- Wallner C, et al. Causes of fecal and urinary incontinence after total mesorectal excision for rectal cancer based on cadaveric surgery: a study from the cooperative clinic investigators of the Dutch total mesorectal excision trial. *J Clin Oncol* 2008;26:4466-72.
- Dyer K and das Nair R. Why don't healthcare professionals talk about sex? A systematic review of recent qualitative studies conducted in the United Kingdom. *J Sex Med* 2013; 10:2658-2670.
- Babera L, et al. Interventions to address sexual problems in people with cancer. *Curr Oncol* 2017;24(3):192-20.

QUESTIONS?

Thank you!